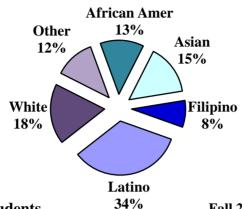
## Chabot College Assessment into English and Math by Ethnicity

Chabot College Fall 2013 All Students by Race-ethnicity

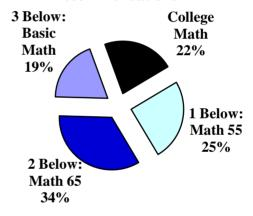


Fall 2013 New Students English Assessment Recommendations

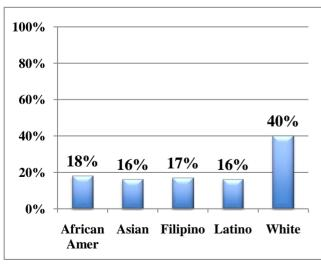
Learnin g Skills
/Need ESL 9%

Basic Skills
71%

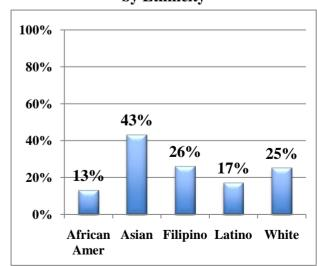
Fall 2013 New Students Math Assessment Recommendations



Percent Assessed into College Level English by Ethnicity



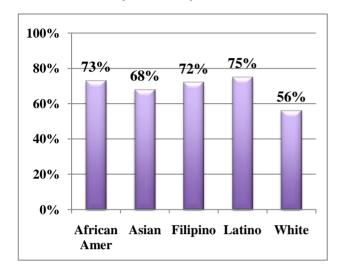
Percent Assessed into College Level Math by Ethnicity



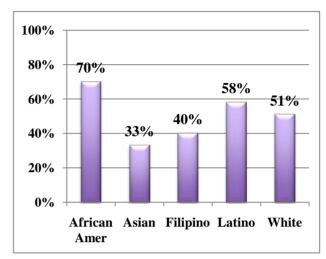
Note: Data are preliminary for Fall 2013.

## Chabot College Assessment and Success Rates in Basic Skills English and Math by Ethnicity

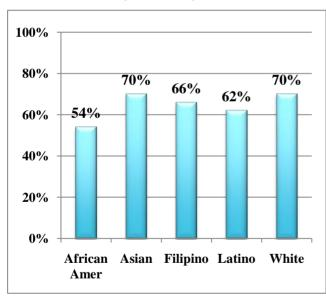
Percent Assessed into Basic Skills English by Ethnicity



Pct Assessed into Basic Skills Math (105/65) by Ethnicity



Success rates in Basic Skills English by Ethnicity



Success rates in Basic Skills Math (105/65) by Ethnicity

